

Cambridge International Examinations Cambridge International General Certificate of Secondary Education

## **DESIGN AND TECHNOLOGY**

0445/43 October/November 2016

Paper 4 Systems and Control MARK SCHEME Maximum Mark: 50

Published

This mark scheme is published as an aid to teachers and candidates, to indicate the requirements of the examination. It shows the basis on which Examiners were instructed to award marks. It does not indicate the details of the discussions that took place at an Examiners' meeting before marking began, which would have considered the acceptability of alternative answers.

Mark schemes should be read in conjunction with the question paper and the Principal Examiner Report for Teachers.

Cambridge will not enter into discussions about these mark schemes.

Cambridge is publishing the mark schemes for the October/November 2016 series for most Cambridge IGCSE<sup>®</sup>, Cambridge International A and AS Level components and some Cambridge O Level components.

 $\ensuremath{\textcircled{B}}$  IGCSE is the registered trademark of Cambridge International Examinations.

Page 2			Syllabus	Paper
		Cambridge IGCSE – October/November 2016	0445	43
		Section A		
1	(a)	Dial Gauge / dial indicator gauge / clock gauge, 1 mark.		[1]
	(b)	Deflection, flexing, allow bending, 1 mark.		[1]
	(c)	The deflection will be reduced if the beam is turned through 90°, so that edge is resting on the supports or movement of supports <b>A</b> and <b>B</b> close		
		Allow use of additional support. Method used, 1 mark. How method reduces movement, 1 mark.		[2]
2	(a)	The barrow uses a <u>first order</u> or <u>first class</u> lever, 1 mark.		[1]
	(b)	<ul> <li>These areas could be reinforced:</li> <li>Back</li> <li>Base</li> <li>Base to back angle</li> </ul>		
		Allow struts, webs, gusset plates. $2 \times 1$ marks for suitable reinforcement.		[2]
3	(a)	Silver is the conductor.		[1]
	(b)	<ul> <li>Responses could include:</li> <li>Wood will contain varying amounts of moisture reducing its resistar</li> <li>Wood can burn if there is a fault in the circuit.</li> </ul>	ıce	
		Allow other valid reasons. 1 mark.		[1]
4	(a)	(i) 1 correct, 1 mark. 2 or 3 correct 2 marks.		
		e b c		
				[2]
		(ii) Emitter, 1 mark.		[1]

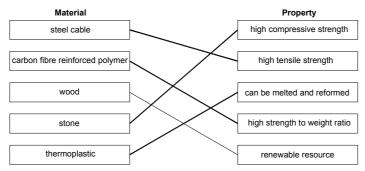
Pag	ge 3	Mark Scheme	Syllabus	Paper
		Cambridge IGCSE – October/November 2016	0445	43
(	(b)	<ul> <li>Advantages for larger tracks and pads could be:</li> <li>Less chance of breaks in track when etching</li> <li>Less chance of drill slipping and breaking through pad</li> <li>Larger drill size can be used</li> <li>Can carry higher current</li> <li>More area to solder.</li> </ul>		
		$2 \times 1$ marks for suitable advantages. Allow other valid responses.		[2]
5				
		V M A		
		Voltmeter Motor Ammeter		
		1 mark for each correct		[3]
•	Pow • • •	rer sources could be: Compressed air Mains electricity Battery, either dry cell, rechargeable or lead acid Renewable sources, solar power, wind turbine, windmill, watermill Fossil fuels Clockwork / spring Gravity Manual power		
	3 × '	1 marks for valid sources. Allow other valid responses.		[3]
7 (	(a)	Ratchet and Pawl, 1 mark for each.		[2]
(	(b)	Ratchet and pawl are used to prevent the drum from unwinding when the a load on it; they allow only one way movement. Allow mark for understanding shown.	ere is	[1]
8 I	Rota	ary to Linear, allow 'circular' or 'rotating' for rotary and 'straight line' for li	near.	[2]
			[To	otal: 25]

Page 4	Mark Scheme	Syllabus	Paper
	Cambridge IGCSE – October/November 2016	0445	43

## Section B

Answer one question from this section.

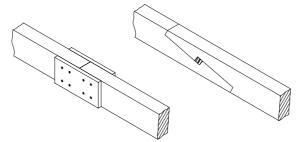
9 (a) 1 mark for each correct.



(b) (i) The concrete blocks are a counterweight or balancing load, (1), to help maintain equilibrium (1). Allow 'to stop the crane from falling' for 1 mark. [2] [1]

## (ii) Triangulation or the use of braces and struts.

- (iii) Turning or twisting force.
- (iv) The forces causing torsion could be from high winds acting on the jib (1) or from the jib accelerating or decelerating during the course of moving a load (1) load swinging (1), 1 mark for each force identified. [2]
- (c) (i) Joint shown end to end, 1 mark Recognised principle used, e.g. scarf joint, plates either side, 1 mark Fixings shown, screws, bolts, wedges, 1mark Extra components / materials listed, 1 mark.



Maximum 2 marks for impractical / non-functional method.

[4]

[1]

- (ii) Advantages of a laminated beam could be:
  - Defects in timber can be avoided
  - Dimensional stability, twisting, bowing does not occur
  - Smaller sizes of timber are needed, sustainable timber is used
  - Curves can be built into the beam
  - Lighter than steel or concrete beams
  - High strength / weight ratio, allow stronger than end to end joint.

1 mark for a suitable advantage. Allow other valid responses.

[4]

[1]

Page 5	Mark Scheme	Syllabus	Paper
	Cambridge IGCSE – October/November 2016	0445	43
(iii)	<ul> <li>Benefits of method A will include:</li> <li>Will resist tension on the horizontal arm.</li> <li>Vertical load on horizontal arm is transferred efficiently to the vertical load on horizontal arm is transferred efficiently to the vertical load on horizontal arm is transferred efficiently to the vertical load on horizontal arm is transferred efficiently to the vertical load on horizontal arm is transferred efficiently to the vertical load on horizontal arm is transferred efficiently to the vertical load on horizontal arm is transferred efficiently to the vertical load on horizontal arm is transferred efficiently to the vertical load on horizontal arm is transferred efficiently to the vertical load on horizontal arm is transferred efficiently to the vertical load on horizontal arm is transferred efficiently to the vertical load on horizontal arm is transferred efficiently to the vertical load on horizontal arm is transferred efficiently to the vertical load on horizontal arm is transferred efficiently to the vertical load on horizontal arm is transferred efficiently to the vertical load on horizontal arm is transferred efficiently to the vertical load on horizontal arm is transferred efficiently to the vertical load on horizontal arm is transferred efficiently to the vertical load on horizontal arm is transferred efficiently to the vertical load on horizontal arm is transferred efficiently to the vertical load on horizontal arm is transferred efficiently to the vertical load on horizontal arm is transferred efficiently to the vertical load on horizontal arm is transferred efficiently to the vertical load on horizontal arm is transferred efficiently to the vertical load on horizontal arm is transferred efficiently to the vertical load on horizontal arm is transferred efficiently to the vertical load on horizontal arm is transferred efficiently to the vertical load on horizontal arm is transferred efficiently to the vertical load on horizontal arm is transferred efficiently to the vertical load on horizontal</li></ul>	vertical piece	e
	$2 \times 1$ marks for valid benefits. Allow other valid responses.		[2]
(iv)	<ul> <li>Benefits of method B will include:</li> <li>Temporary joint can be taken apart</li> <li>No cutting in vertical piece needed so strength retained</li> <li>Faster joint to produce than A</li> <li>Vertical position can be adjusted before joint is fixed.</li> </ul>		
	$2 \times 1$ marks for valid benefits. Allow other valid responses.		[2]
(d) (i)	Shear, 1 mark.		[1]
(ii)	<ul> <li>Factor of safety will take into account:</li> <li>Yield strength of the material being used</li> <li>The static load on the beam</li> <li>Expected dynamic load on the beam</li> <li>The total loading expected is then matched proportionally to the beam to give a safe working load. E.g. SWL could be 33% of the yield strength.</li> </ul>	ne yield strer	ngth of the
	$2 \times 1$ marks for understanding shown of above points.		[2]
	ticlockwise moment = (450 × 1.35) + (800 × 2.25) = 2407.5, 1 mark ockwise moment = 1.8 × F = 2407.5, 1 mark F = 2407.5 / 1.8 = <b>1337.5N</b> , 1 mark		
3 r	narks for correct answer with no working.		[3]

Page 6		;	Mark Scheme	Syllabus	Paper
			Cambridge IGCSE – October/November 2016	0445	43
10	(a)	(i)	Roller shown in correct orientation, 1 mark Edge of roller touching the cam profile, 1 mark.		[2]
		(ii)	Area <b>C</b> contains dwell.		[1]
	(	(111)	The cam has anti clockwise movement so segments will pass the for ABCD, 1 mark for correct order used. A, the follower will fall B, slight rise C, dwell D the follower will rise to its highest position.	ollower in th	e order
			$2 \times 1$ marks for any two of <b>A</b> , <b>B</b> or <b>D</b> accurately described. No mark for <b>C</b> .		[3]
	(b)	(i)	1 mark for each correctly positioned, effort can be anywhere on the	handle.	[3]



- (ii) Description may include:
  - Fluid will be pumped from the master(small) cylinder to the slave(large) cylinder
  - The jack will extend
  - Fluid drawn from reservoir.
  - 2 marks for valid points or for one point well explained.

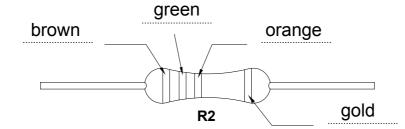
[2]

[2]

- (iii) Description may include:
  - Fluid is allowed back from the slave cylinder into the reservoir
  - The jack will retract
  - Speed of retraction can be cointrolled by the relief valve.
  - 2 marks for valid points or for one point well explained.

Page 7		Mark Scheme	Syllabus	Paper
		Cambridge IGCSE – October/November 2016	0445	43
(1	iv)	<ul> <li>Reasons for not using pneumatics are:</li> <li>Air will compress further so the load on the jack will be unstab</li> <li>A ready source of air is needed so the jack would not be fully prevention</li> <li>Ongoing cost of compressed air</li> <li>Difficult to control speed and precision</li> <li>2 × 1 marks for valid reasons.</li> </ul>		[2]
(c)	(i)	Explanation to include: Operation of the spray can will be easier be Leverage from the 1st order hand lever, 1 mark Advantage gained from the gearing 4:1 reduction, 1 mark	ecause of:	
	(ii)	<ul> <li>Allow 2 marks for detailed explanation of one point.</li> <li>Benefits of nylon gears are: <ul> <li>No lubrication needed / self-lubricating</li> <li>Light weight</li> <li>Can be injection moulded at low cost</li> <li>Corrosion and chemical resistant</li> <li>Reduced wear on gears.</li> </ul> </li> </ul>		[2]
		2 × 1 marks		[2]
(d)	(i)	Friction, 1 mark.		[1]
	(ii)	Functional mechanical method, 1 mark Use of lubrication, oil or grease, 1 mark Clear sketch illustrating method, 1 mark.		
		material removed ball bearings oil grooves		
		3 × 1 marks		[3]
• •		ead pitch is <b>X</b> , 1 mark. ead diameter is <b>Z</b> , 1 mark.		[2]
				[Total: 25]

Page 8		Mark Scheme Syllabus		Paper
		Cambridge IGCSE – October/November 2016	0445	43
11	(a) (i)	R1 is the current limiting resistor for TR1, allow protective resistor	r, 1 mark	[1]
	(ii)	<b>R2</b> is a <b>pull up</b> resistor to ensure a logic level at output when trans conducting, 1 mark. Allow reference to switching effect of transistor		[1]
	(iii)	Advantages of a transistor switch include:		
	. ,	No moving parts / no user input required		
		Much smaller than a mechanical switch		
		Fast switching rate		
		No contact bounce		
		No wear or arcing at contacts		
		• Low cost when compared to a mechanical switch.		
		$2 \times 1$ marks for valid advantage.		[2]
	(iv)	Disadvantages include:		
		Low / restricted current carrying capacity		
		Difficulty of replacement if faulty		
		1 mark for valid disadvantage.		[1]
		1 mark for each colour correct.		[4]



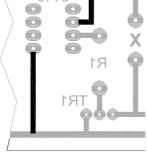
(b) (i) 1 mark for each correct column,  $3 \times 1$  marks. Allow error carried forward on Column X.

[3]

Α	В	R	С	D	S	Х
0	0	0	0	0	0	0
0	1	1	0	1	1	1
1	0	1	1	0	1	1
1	1	1	1	1	1	1

(ii) Dual in line means two sets, (1) of pins parallel to or in line (1) with each other. [2]

Page 9	Mark Scheme	Syllabus	Paper
	Cambridge IGCSE – October/November 2016	0445	43
(iii)	Benefits of IC holder will include:		
	<ul> <li>No chance of heat damage to the IC</li> <li>Easy replacement of IC</li> <li>Easy removal for recycling.</li> </ul>		
	1 mark for a valid benefit.		[1]
(c) (i)	SPST, 1 mark.		[1]
(ii)	4kΩ		[1]
(iii)	$6.1 = (R2 / R2 + R1) \times 12,$ 1 mark $6.1 \times R2 + 24.4 = 12 \times R2$ 1 $24.4 = 5.9 \times R2$ 1 mark $R2 = 24.4 / 5.9 = 4.14k\Omega$ 1 mark		
	Accept a range $4.13k\Omega - 4.15k\Omega$ .		
	Correct answer with no working 3 marks.		[3]
(iv)	If the voltage at the non-inverting input is greater than the inverting the output will be high, 1 mark.	input 1 mar	'k [2]
(v)	Pin 4 to 0V rail, 1 mark. Pin 7 to +12V rail, 1 mark.		
	3140		



(vi) Diode, 1 mark. Accept D1.

[1]

[2]

[Total: 25]