

Cambridge International Examinations

Cambridge International Advanced Subsidiary and Advanced Level

AS & A Level	Cambi	lago inte	mationa	Travariosa Sabolalar	y and havanood L	OVOI	
CANDIDATE NAME							
CENTRE NUMBER					CANDIDATE NUMBER		
PHYSICS							9702/33
Paper 3 Advar	nced Pra	ctical Skil	ls 1			February/	March 2016
							2 hours
Candidates an	swer on	the Ques	tion Pape	r.			
Additional Mate	erials:	As liste	ed in the C	Confidential Instructions.			
DE A D THEOE	INCTOL	OTIONS	FIDOT				

READ THESE INSTRUCTIONS FIRST

Write your Centre number, candidate number and name on all the work you hand in.

Write in dark blue or black pen.

You may use an HB pencil for any diagrams or graphs.

Do not use staples, paper clips, glue or correction fluid.

DO **NOT** WRITE IN ANY BARCODES.

Answer both questions.

You will be allowed to work with the apparatus for a maximum of one hour for each question.

You are expected to record all your observations as soon as these observations are made, and to plan the presentation of the records so that it is not necessary to make a fair copy of them.

You are reminded of the need for good English and clear presentation in your answers.

Electronic calculators may be used.

You may lose marks if you do not show your working or if you do not use appropriate units.

Additional answer paper and graph paper should be used only if it becomes necessary to do so.

At the end of the examination, fasten all your work securely together.

The number of marks is given in brackets [] at the end of each question or part question.

For Exam	For Examiner's Use	
1		
2		
Total		

This document consists of 11 printed pages and 1 blank page.



You may not need to use all of the materials provided.

- 1 In this experiment you will investigate the behaviour of a sphere rolling across a sloping board.
 - (a) Pass the thread through the hole in the board and clip it in place with the spring clip. Set up the apparatus as shown in Fig. 1.1, with the board at an angle of approximately 45° to the bench. The length of the thread between the spring clip and the sphere should be approximately 20cm.

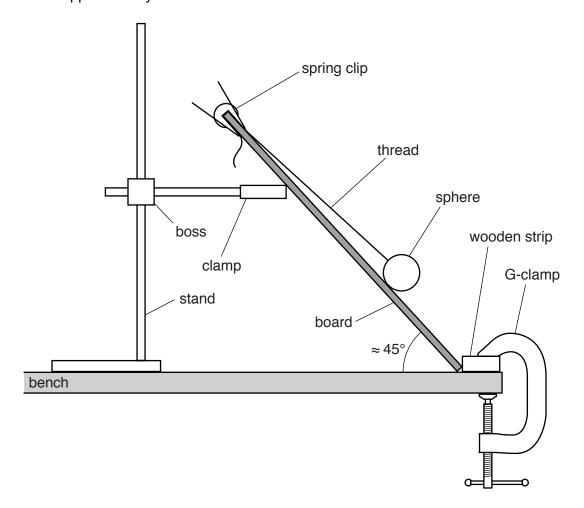


Fig. 1.1 (not to scale)

(b) (i) Measure and record the angle θ between the board and the bench, as shown in Fig. 1.2.

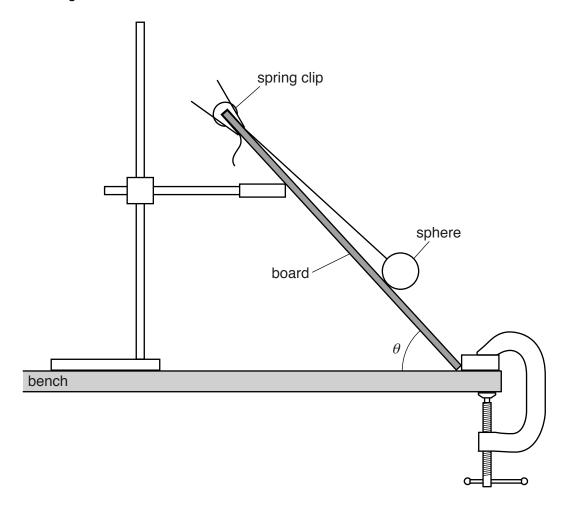



Fig. 1.2 (not to scale)



- (ii) Push the sphere to one side. Release the sphere so that it oscillates from side to side.
- (iii) Take measurements to find the period T of the oscillations. Record T.



(c)		ange θ by moving the boss and clamp and repeat (b) until you have six sets of value and T . Do not change the length of the thread between the sphere and the spread the		
	Incl	ude values for $\frac{1}{T^3}$ in your table.		
			[9]	
(d)	(i)	Plot a graph of θ on the <i>y</i> -axis against $\frac{1}{T^3}$ on the <i>x</i> -axis.	[3]	
	(ii)	Draw the straight line of best fit.	[1]	
	(iii)	Determine the gradient and <i>y</i> -intercept of this line.		
		gradient =		
		<i>y-</i> intercept =	[2]	<u> </u>



(e	It is suggested	that the	quantities	θ and T a	re related by	the equation
10	, II IS SUUUESIEU	mai me	quarillics	vanu i a	ii e i eialeu by	ille equalion

$$\theta = \frac{a}{T^3} + b$$

where *a* and *b* are constants.

Use your answers from **(d)(iii)** to determine the values of a and b. Give appropriate units.

a =		
b=		
	[2]	

[Total: 20]



You may not need to use all of the materials provided.

- 2 In this experiment you will investigate the motion of a sphere launched from a ramp.
 - (a) Set up the apparatus as shown in Fig. 2.1. Adjust the height of the clamp so that the launch angle ϕ is approximately 15°.

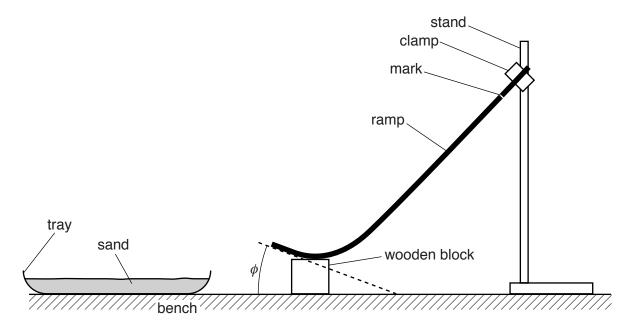


Fig. 2.1 (not to scale)

(b) (i) Measure and record ϕ , as shown in Fig. 2.1.

$$\phi =$$
[1]

(ii) Measure and record the height h_1 of the mark above the bench, as shown in Fig. 2.2.

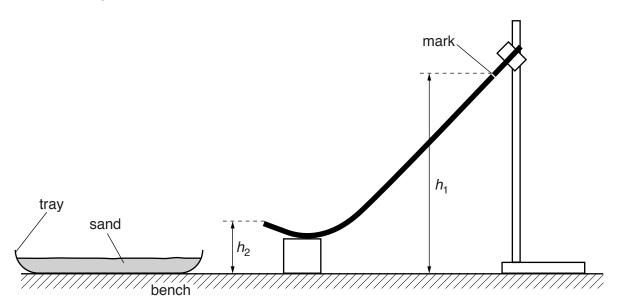


Fig. 2.2 (not to scale)

© UCLES 2016

(iii) Measure and record the height h_2 of the end of the ramp, as shown in Fig. 2.2.

(iv) Calculate the speed v of the sphere when it leaves the ramp using the expression

$$v = \sqrt{2g(h_1 - h_2)}$$

where $g = 9.81 \,\mathrm{m \, s^{-2}}$.

<i>v</i> =	[1]	

(c) Justify the number of significant figures you have given for your value of v.

 •••••
F41

- (d) (i) Place the smaller sphere on the ramp at the mark. Release the sphere.
 - (ii) Measure and record the horizontal distance *R* from the end of the ramp to the landing position of the sphere, as shown in Fig. 2.3.

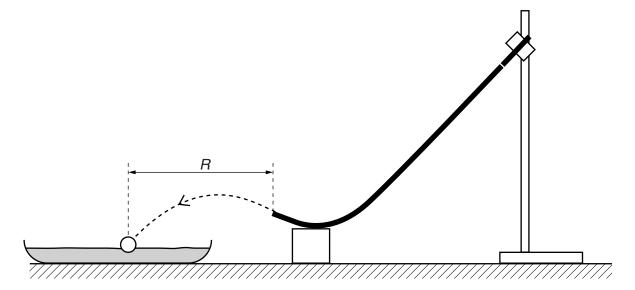


Fig. 2.3 (not to scale)

R =cm [2]

© UCLES 2016

(e)	Estimate the percentage uncertainty in your value of R.	
	percentage uncertainty =[1]	
(f)	By lowering the clamp, increase the launch angle ϕ to approximately 25°. Repeat (b) and (d) using the same sphere.	
	$\phi =$	
	$h_1 = \dots $	
	$h_2 = \dots $	
	v =	
	$R = \dots $ [3]	

(g)	It is	suggested that the relationship between R , v and ϕ is	
		$R = kv\cos\phi$	
	whe	ere k is a constant.	
	(i)	Using your data, calculate two values of <i>k</i> .	
		first value of <i>k</i> =	
		second value of $k = \dots$	
		[1]	
	(ii)	Explain whether your results support the suggested relationship.	
		[1]	

h) (i)	Describe four sources of uncertainty or limitations of the procedure for experiment.	r this
	1	
	2	
	3	
	4	Г
		L [4]
(ii)	Describe four improvements that could be made to this experiment. You suggest the use of other apparatus or different procedures.	
	1	
	2	
	2	
	3	
	3	
	3	

BLANK PAGE

Permission to reproduce items where third-party owned material protected by copyright is included has been sought and cleared where possible. Every reasonable effort has been made by the publisher (UCLES) to trace copyright holders, but if any items requiring clearance have unwittingly been included, the publisher will be pleased to make amends at the earliest possible opportunity.

To avoid the issue of disclosure of answer-related information to candidates, all copyright acknowledgements are reproduced online in the Cambridge International Examinations Copyright Acknowledgements Booklet. This is produced for each series of examinations and is freely available to download at www.cie.org.uk after the live examination series.

Cambridge International Examinations is part of the Cambridge Assessment Group. Cambridge Assessment is the brand name of University of Cambridge Local Examinations Syndicate (UCLES), which is itself a department of the University of Cambridge.