



UNIVERSITY OF CAMBRIDGE INTERNATIONAL EXAMINATIONS International General Certificate of Secondary Education

CANDIDATE NAME					
CENTRE NUMBER			CANDIDATE NUMBER		

Biology

0610/05

Paper 5 Practical Test

October/November 2009

1 hour

Candidates answer on the Question Paper.

Additional Materials:

As listed in the Confidential Instructions.

READ THESE INSTRUCTIONS FIRST

Write your Centre number, candidate number and name on all the work you hand in.

Write in dark blue or black pen.

You may use a pencil for any diagrams or graphs.

Do not use staples, paper clips, highlighters, glue or correction fluid.

DO NOT WRITE IN ANY BARCODES.

Answer both questions.

At the end of the examination, fasten all your work securely together.

The number of marks is given in brackets [] at the end of each question or part question.

For Examiner's Use		
1		
2		
Total		

This document consists of 8 printed pages.



1 Catalase is an enzyme found in potato tissue which breaks down hydrogen peroxide into water and oxygen.

For Examiner's Use

$$2 H_2O_2 \rightarrow 2 H_2O + O_2$$

Safety: hydrogen peroxide is an oxidising agent and safety glasses must be worn throughout this experiment.

Please read through the whole question before you start this experiment.

You will carry out an experiment to find the effect of pH on the activity of catalase.

You are provided with five test-tubes containing the same volume and concentration of hydrogen peroxide solution.

The pH buffer has already been added to keep the pH of the reaction constant.

The tubes are labelled pH 3, pH 4, pH 5, pH 7 and pH 8.

The oxygen given off will be recorded by counting the number of bubbles from the end of the tube using the apparatus as shown in Fig.1.1.

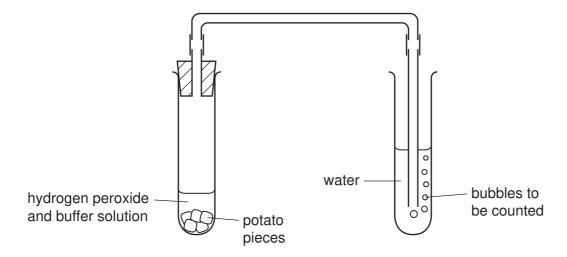


Fig. 1.1

(a) (i) Prepare a suitable table below to record your findings.

[1]

• Set up the apparatus before beginning the experiment. Make sure that the open end of the delivery tube is below the water surface in the test-tube.

For Examiner's Use

- Be prepared to count the number of bubbles given off for a fixed time (no more than 2 minutes).
- Using the cutting tool, cut five cubes of tissue, each 1 cm³, from the potato slice provided.
- Using the same tool, cut up one of these cubes of potato into smaller pieces.
- Quickly add the small pieces into the test-tube labelled pH 3 and push the bung into the test-tube.
- Count the bubbles given off.
- (ii) Record your result in your table.

[1]

- Repeat the procedure for each of the other cubes with the remaining four pH solutions.
- (iii) Record these results in your table.

[4]

Examiner's Use

(b) (i) Plot a line graph to show the number of oxygen bubbles produced against pH. [4] (ii) Describe the relationship between pH and the number of oxygen bubbles produced.

© UCLES 2009 0610/05/O/N/09

(c)	Suggest four ways in which this investigation could be improved.	
	1	
	2	
	3.	
	4.	
		[4]
(d)	Suggest how this experiment could be changed to investigate the effect of temperature on the activity of catalase.	
		[6]
	[Total: 2	22]

[. 0 (3... 22]

For Examiner's Use 2 You have been provided with two insect-pollinated dicotyledonous flowers of the same species, **W1** and **W2**.

For Examiner's Use

- Using the cutting tool, cut W1 vertically to show the internal structures.
- (a) Make a large, labelled drawing of the visible floral parts.

[6]

The second flower, **W2**, is more mature.

- Remove the petals.
- Using the cutting tool, cut horizontally through the seed producing structure as shown in Fig. 2.1. This will show the arrangement of the seeds.

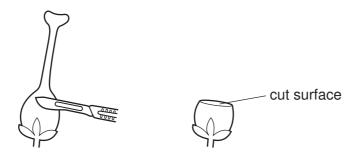


Fig. 2.1

© UCLES 2009 0610/05/O/N/09

(b) Make a labelled drawing of this cut surface.

For Examiner's Use

[4]

Fig. 2.2 shows the structure of a wind-pollinated flower, **W3**.

(c) Using labels on Fig. 2.2, explain **how** the floral parts are adapted for this type of pollination.

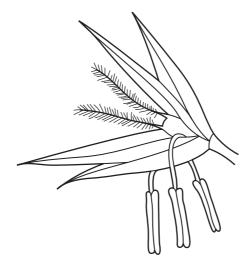


Fig. 2.2

[3]

(d) (i)	State one similarity between the flowers W1 and W3 for pollination.	
		[1]

(ii) Complete Table 2.1 to show four adaptations for pollination of flowers W1 and W3.

For Examiner's Use

Table 2.1

	W1	W3
difference		
1		
d:fforonce		
difference 2		
2		
difference		
3		
difference		
difference 4		
4		

[4]

[Total: 18]

Permission to reproduce items where third-party owned material protected by copyright is included has been sought and cleared where possible. Every reasonable effort has been made by the publisher (UCLES) to trace copyright holders, but if any items requiring clearance have unwittingly been included, the publisher will be pleased to make amends at the earliest possible opportunity.